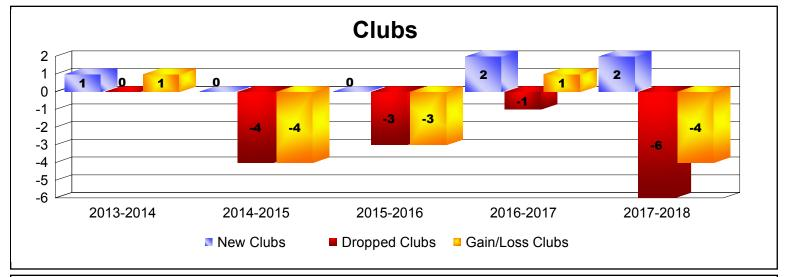
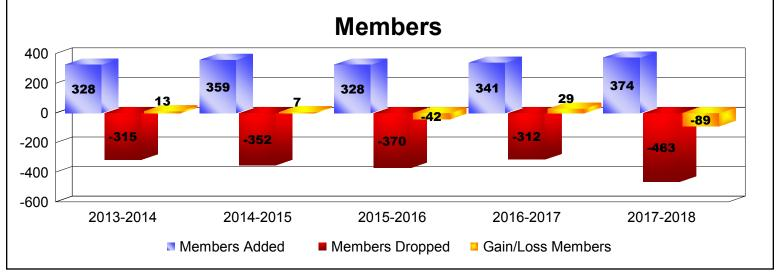
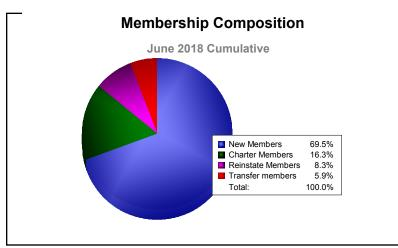
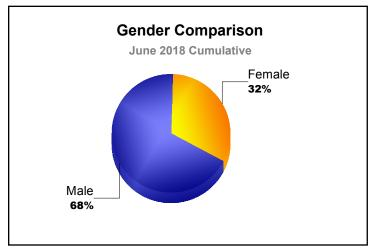
District 2 X1 As of June 2018 Cumulative

Year	New Clubs	Dropped Clubs	Gain/ Loss Clubs	New Members	Charter Members	Reinstate Members	Transfer Members	Total Member Added	Total Members Dropped	Gain/ Loss Members
2013-2014	1	0	1	234	42	41	11	328	-315	13
2014-2015	0	-4	-4	301	5	35	18	359	-352	7
2015-2016	0	-3	-3	295	1	10	22	328	-370	-42
2016-2017	2	-1	1	247	65	21	8	341	-312	29
2017-2018	2	-6	-4	260	61	31	22	374	-463	-89
Average	1	-3	-2	267	35	28	16	346	-362	-16









MBR0065 Page 1 of 1 8/27/2018 9:20:48AM